

1st Level Indoor Livir 2nd Level Indoor Livi Total Indoor Living A

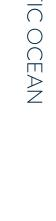
ing Area	3,970 Sq Ft / 368.8 Sq M
ving Area	2,725 Sq Ft / 253.1 Sq M
Area	6,695 Sq Ft / 621.9 Sq M

1st Level Outdoor Living Area 3,955 Sq Ft / 367.4 Sq M 2nd Level Outdoor Living Area 385 Sq Ft / 35.8 Sq M Total Outdoor Living Area 4,340 Sq Ft / 403.2 Sq M

11,035 Sq Ft / 1,025.1 Sq M 5,921 Sq Ft / 550.1 Sq M

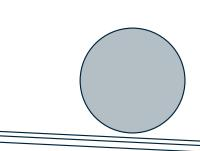


Total Living Area Paint-To-Paint Area

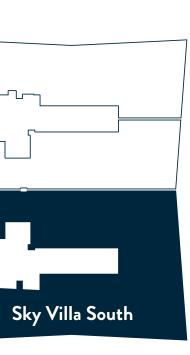


 \leq

WINE PANTRY FAMILY ROOM 21'0" x 20'4" 6.4m x 6.2m 2-STORY **GRAND SALON** 23'0" x 30'0" SUNRISE 7.0m x 9.1m TERRACE 2-STORY FOYER 15'0" x 10'0" 4.6m x 3.0m **TERRACE AREA** 3,955 Sq Ft 377.4 Sq M

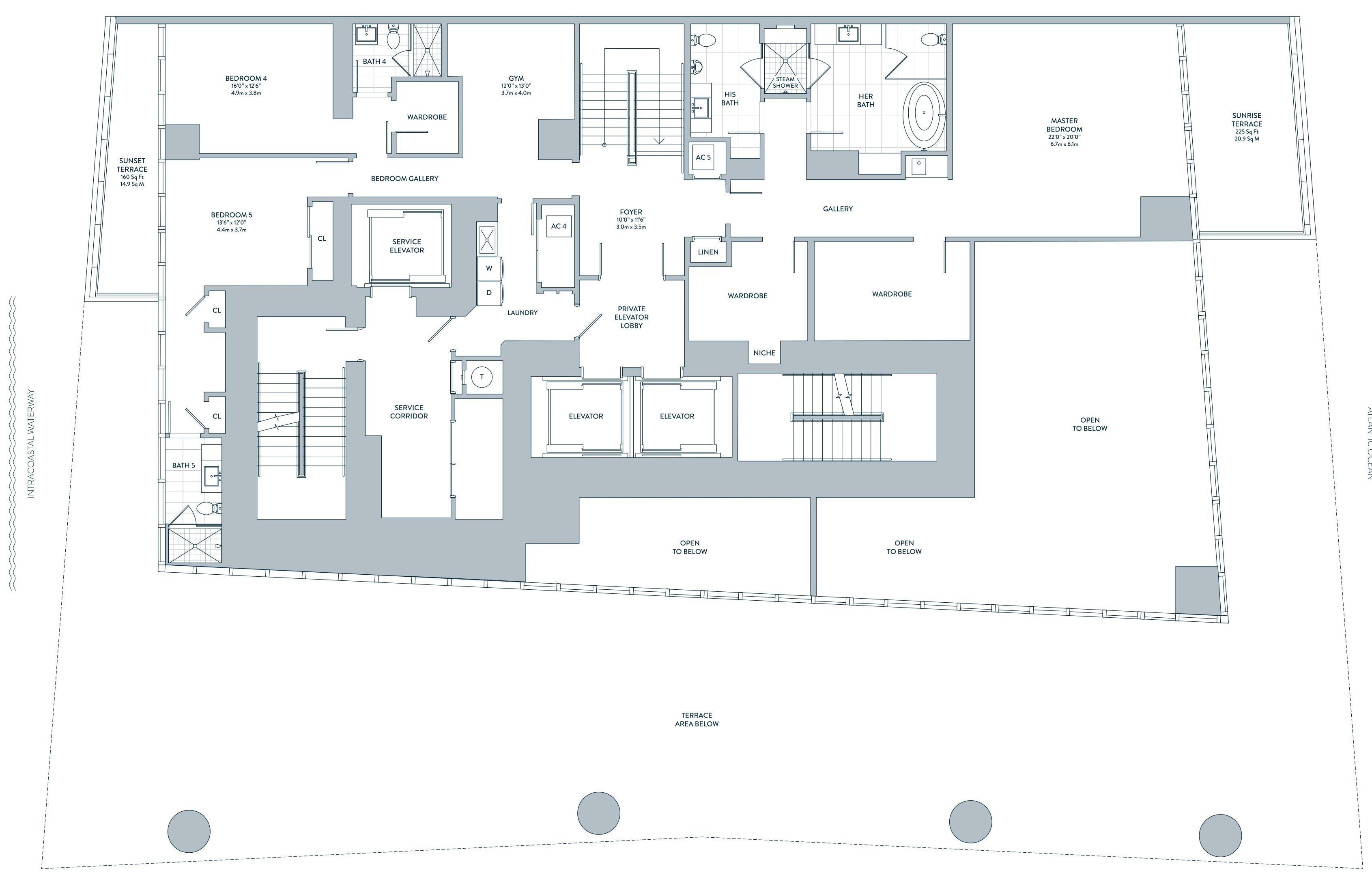


Ν



LIMINITE CONTROL OF THE EXCEPTION OF THE





1st Level Indoor Livir 2nd Level Indoor Livi Total Indoor Living A

ving Area	3,970 Sq Ft / 368.8 Sq M	1st Level Outdoor Living Area 3,955 Sq Ft / 367.4 Sq M	
iving Area	2,725 Sq Ft / 253.1 Sq M	2nd Level Outdoor Living Area 385 Sq Ft / 35.8 Sq M	
g Area	6,695 Sq Ft / 621.9 Sq M	Total Outdoor Living Area4,340 Sq Ft / 403.2 Sq M	

Total Living Area Paint-To-Paint Area 11,035 Sq Ft / 1,025.1 Sq M 5,921 Sq Ft / 550.1 Sq M



